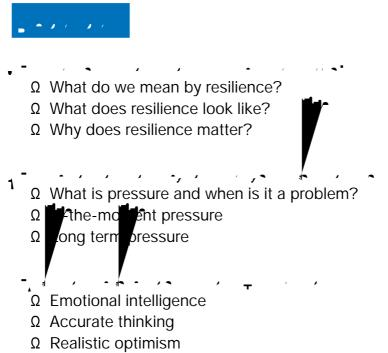




#### 

This booklet is for anyone working in adult social care. It explains what resilience is and how you can build your own resilience.



Ω Reminder of key learning points and where to nd further help



Simply put, resilience is the ability to cope under pressure and recover from dif culties. A person who has good resilience copes well under pressure and can bounce back more quickly

than someone whose resilience is less developed.

, . . , . .

Behaviours associated with resilience include:

- $\boldsymbol{\Omega}$  understanding and valuing the meaning of what you do
- Ω greeting new situations, people and demands with a positive attitude
- $\Omega$  doing what you can to get on with other people
- $\Omega$  taking a problem solving approach to dif culty
- $\Omega \,$  keeping a sense of perspective (and humour) when things go wrong
- $\Omega$  being exible and willing to adapt to change
- $\Omega$  drawing on a range of strategies to cope with pressure
- Ω recognising your thoughts and emotions, and managing them
- $\boldsymbol{\Omega}~$  asking for help when you need it
- $\boldsymbol{\Omega}$  being willing to persevere when the going gets tough
- Ω recognising and respecting your own limits, including what you can control and what you can't.



The way we behave is shaped by a range of factors including personality and past experience, as well as current circumstances and the pople around us. All of these things in uence a person's replience.

Everybody has resilience, but some people may have qualities that make them more resilient than others.

· · · · · · · · ·

Being resilient will help you to manage stressful situations, protect you from mental ill-health and improve your health and wellbeing. At work, this ensures that you can continue to do your job well, and deliver high quality care and support. It can also support you in your personal life.

Resilient people bene t from:

- $\Omega$  better job satisfaction
- Ω personal development, including:
  - Ω greater self-awareness and understanding of others, leading to better personal and working relationships
  - Ω good self-management skills, such as the ability to set limits and better coping skills
- $\boldsymbol{\Omega}$  enhanced physical and psychological wellbeing
- Ω better decision making skills stress impairs our thinking process which can undermine our professional judgement, often just when it's needed the most.

••• •••

Stress is a signi cant cause of mental and physical ill-health. Work-related stress is a particular issue in social care. Yes, care work is rewarding - we make a positive difference to people's lives - but it's also inherently stressful.

It's not possible to take the stress out of care work, which makes it all the more important to do what you can to become more resilient.



The daily stressfulness of care work can contribute to:

- $\Omega$  errors and misjudgements
- $\boldsymbol{\Omega}~$  low morale
- $\boldsymbol{\Omega}$  sickness absence
- $\Omega$  burnout
- $\boldsymbol{\Omega}~$  staff turnover in the sector.

All of these undermine high quality care and support.

Consider each of the questions below, then mark where you sit on the line between 'not much' and 'a lot'.

- .

Afterwards, ask people who know you well if they agree.

If you think about yourse that work and outside work, is there any difference in where you are of the lines?

	, , <b>,</b> ,
in touch with your thoughts and feelings?	
able to live with an unresolved problem?	
positive and optimistic about life?	
able to think accurately about things?	
sensitive to how people around you are feeling?	
con dent of solving problems?	
willing to embrace the new in order to grow?	

#### •



Pressure means too much of something is pushing on something else. It can be in-the-moment or long term. Too much of either kind harmful, both physically and psychologically.

can arise from everyday situations such as being late to work, being short staffed or facing last minute demands.

Too much in-the-moment pressure makes people misread situations and react inappropriately, which can have consequences that last well beyond the moment. Repeated often enough, in-the moment pressure also becomes a health risk.

affected by both home and work issues. It poses a much more serious health risk, as well as undermining people's judgement and behaviour.

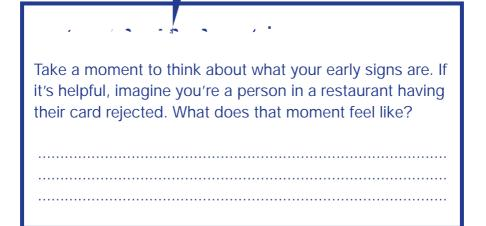
Part of coping with pressure is recognising when it starts to become a problem. That means being:

- $\Omega$  aware of how you're feeling
- $\boldsymbol{\Omega}~$  alert to the signs and symptoms of too much pressure.

People's reactions vary, but here are some typical early signs.

Physical	Digestive problems, nausea, light headedness, dry mouth, heart pounding, rashes or ushing	
Emotional	Immediate emotional judgement, short temper, feeling overwhelmed, paranoia	
Behavioural	Procrastinating, neglecting responsibilities, nervous habits such as pacing, nail biting	
Thinking	Inability to concentrate, seeing only the negative, constant worrying, self-blame, poor judgement	

Learning to recognise these early signs is one of the most important stages in developing resilience. It enables you to take action before the freat becomes overwhelming.



Strategies for coping with in-the-moment pressure focus on simple but highly effective techniques to relax, become more self-awar and regain control of your thoughts and feelings. Here are some examples that you might nd useful.

# Ω,

Breathe in for a count of seven, and out for a count of 11.

# Ω

Tighten all your muscles for a count of three, then let go.

# Ω Ε.,

Such as a quick walk, going up and down stairs, or stretching. It was not be strenuous - any sort of movement whelp you to release pressure.

### Ω

Muscle tension is a very normal reaction to pressure and can contribute to so-called 'stress headaches'. Your stomach, shoulders, neck and jaw are all other places where you might store tension. Notice where your body feels tight and consciously relax the muscles. Selfmassage (e.g. pressing your ngertips into the muscles in the back of your neck or your shoulders) is good way to nd and release muscle tension. Ω

Literally walk away and give your attention to something else, even if only for a moment. It gives you a chance to calm down and gain control of your thoughts and emotions.


## Ω

Talking about your thoughts and feelings can help to release pressure. Putting things into words to another person gives you stance and helps you calm down. It can also give you a different perspective on the issue.

# Ω

This is a mindfulness technique to help you manage emotion. Ask yourself, 'what am I actually feeling?' Identify the feeling (or feelings), such as anger, fear, or embarrassment. Don't judge yourself and don't ght your feelings. Just observe and accept them. Whatever they are, those are your feelings. Taking that step back, y.gv1@. P

Ω



re ecting on, what you do. Next time you experience inthe-moment pressure, think about: Mindfulness training is about acquiring techniques to focus your attention in that way. You can start by reminding yourself to take more notice of your thoughts and feelings. Tai-chi, yoga and meditation are more formal ways of practice in mindfulness.

#### Ω

The techniques described here are quick and straightforward, that you can do anywhere. Often the trick is simply having the presence of mind to use them when you're caught up in the pressure of the moment. Team learning helps to make them a shared resource colleagues can prompt each other and offer a different perspective.

# 

• 7

Feelings are infectious and behaviour is contagious. Too much pressure on one person can affect those working around them or the team as a whole.

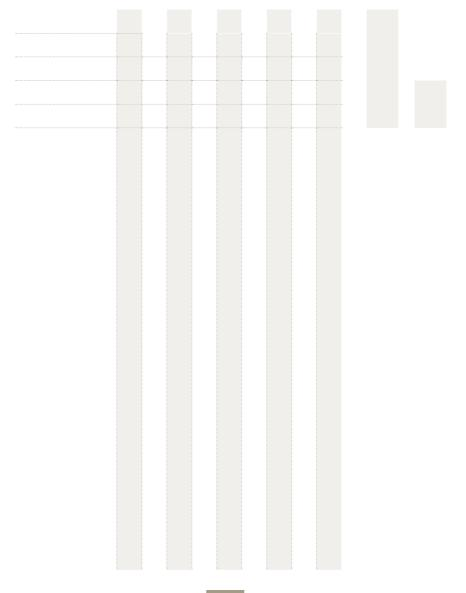
This can lead to:

- $\boldsymbol{\Omega}\xspace$  con icts and unhappiness
- $\boldsymbol{\Omega}$  sickness absence
- $\Omega$  poor performance
- $\boldsymbol{\Omega}$  complaints and grievances
- $\Omega$  people quitting.





# Develop your self-awareness with this widely used self-assessment test\*.



You feel able to cope with pressure at work – you may be practising resilient behaviours already.

You're coping with pressure at work most, but not all, of the time – start developing your resilience now.

You're only coping with pressure at work some of the time – this may be affecting your judgement, behaviour and relationships at work; over time, feeling like this may start to affect your health.

You feel overwhelmed by pressure at work – feeling like this will affect your judgement, behaviour and relationships at work, and is likely to damage your health. If you're worried about your health, see a Doctor. Please note this questionnaire is not a professional diagnosis.

> \*Adapted from the Perceived Stress Scale developed by Dr Sheldon Cohen, Carnegie Mellon University.

Strategies to cope with long term pressure aim to help you develop sustail to le ways to manage work demands. Here are some example you might nd useful.

For example:

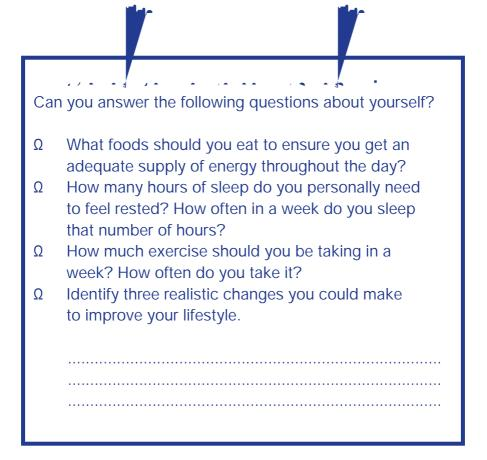
- $\Omega$  eating a healthy diet
- $\Omega$  not smoking
- $\Omega$  taking regular exercise
- $\Omega$  getting enough sleep.

They help to project your body from the effects of stress, and maintain emotional balance and optimism.

For example:

- $\Omega\$  connecting with other people
- $\Omega$  physical activity
- $\Omega$  doing something new
- $\Omega$  taking an interest in your surroundings
- $\Omega \,$  doing things for other people.

These things build your con dence and help you to ourish in the world in a positive way.



Life outside work has it's own pressures, which can lead to con icts between your roles at and outside of work.

Establishing a boundary between work and home is key to establishing a sustainable work-life balance, and helps you manage role con icts. What constitutes a good worklife balance is individual to you and changes over time, but it should ensure you have space to unwind properly, both physically and mentally.

Try to dedicate some time every day to an activity that gives a you time to yourself.

. Write down some activities that you enjoy and/or have been meaning to do. Make an effort to do them in the next month.

Here are some tips to help y a manage your work-life balance.

Ω,.,

Care work is just as emotionally rewarding as it is demanding. The rewards come from helping people which makes you feel important, valued and good. That makes it hard to say 'no' and all too easy to say 'yes' when you're asked to do something. To manage long term pressure you have to recognise and respect the limits of your time and energy.



Boundaries between work and home help you to protect your work-life balance.

In theory, boundaries at work are clearly de ned by:

- $\Omega$  job descriptions
- $\Omega$  policies
- $\Omega$  procedures.

In practice, the unpredictability of work makes them fuzzy, for example:

- Ω a colleague has to go home early and asks you to cover
- $\Omega$  a client needs help so you stay on after regular hours
- $\Omega$  emails arrive after work hours.

Keep reminding yourself and others exactly where your boundaries are. Next time you're asked to do something beyond your boundaries, you could say: "I'd really like to help, but I can't swap shifts this weekend" or "It would be great to go out for a drink with you all, but I can't tonight." Being assertive means that you express yourself and stand up for your point of view, whilst also respecting the rights and beliefs of others. Here are some tips for assertive communication.

- Ω Use 'I' statements, for example "I disagree" rather than "you're wrong."
- Ω Practice saying no! Be direct and if an explanation is needed, keep it brief.
- Ω Rehearse what you want to say.


Ω,

 Ω Use assertive body language. Keep your body upright, lean slightly forward, keep eye contact, keep Use this exercise to become more aware of your limits. If possible, do the exercise with a colleague. Observe yourself over the course of a week. Notice when you feel pushed beyond your limits. At the end of each day, re ect on what happened.

Think through:

- Ω the situation what happened, what led up to it, who else was involved and how did you feel at the time
- Ω how it affected you what buttons it pushed, the thoughts that went through your head, the feelings you experienced and how you reacted physically
- Ω the demand what was actually being asked of you
- Ω how you responded what options you felt you had at that moment, how you chose to respond and what prompted you to respond that way
- $\Omega$  what the result was for you and for others
- Ω what other ways you could have responded
- Ω what you can learn from the experience about your limits and how to respect them.

Jot down your answers in bullet form. At the end of the week, get together with a colleague or friend and explain to each other what you've learned about recognising and respecting your limits.




#### E



Everybody can develop their personal resilience.

There are lots of things that you can do to develop your resilience. We've grouped them under these three headings.



Emotional intelligence is the ability to identify and manage your own emotions, understand what they're telling you and respond thoughtfully to other people's emotions.

It requires:

Ω	,	•	, the a	ability to identify your feelings
Ω	,	,		<ul> <li>the ability to control your</li> </ul>
	feelin	gs		
Ω	/	,	sensitivity t	o other people's emotions
Ω				

- Ω Pause for thought before forming a judgement or reaching a decision, particularly when you feel pressured.
- Ω When faced with a problem, look at it from as many different perspectives as possible. What factors are involved? Is it a problem that can be solved, or not? Are you spending too long worrying about it. If it is possible to solve, then how? Who can help you?
- Ω Make a point of asking yourself what the people around you are feeling and why. What might the situation look like from their perspective?
- Ω When listening to someone, give them your full attention. Try not to interrupt. When they've nished, summarise what you've understood back to them to check your understanding - and to show them you want to understand them.
- Ω When helping people to solve problems, ask them questions to help them arrive at their own solution, rather than coming up with your own solution for them. You could ask simple, sympathetic questions like 'have you had to deal with anything like this before?', 'what did you do?' or 'who might be able to help you'?
- Ω When something doesn't work out as planned remember FAIL – it stands for 'First Attempt In Learning'. If we got everything right rst time around, there wouldn't be much learning involved. Re ect on what you can learn from the experience.

, + · · · ·

Accurate thinking means being objective and basing your understanding on facts rather than emotions.

How you think about something helps to determine how you feel about it and what you choose to do about it. That makes it essential to think as accurately as you can, particularly when dealing with any sort of problem.

To think accurately you should:

- 1. separate facts from information
- 2. separate facts into two groups: relevant and irrelevant, or important and unimportant.


Try and focus your thoughts on the facts that are important.

Have you ever watched a friend jumping to a false conclusion, worrying about something that's unlikely to happen or reading far too much into someone's chance remark? They get so caught up in the thing, they lose all perspective. This is 'inaccurate thinking', and there are different ways we think like this, including:

- Ω Filtering out the positive to focus on the negative. For example, ignoring three compliments to focus on one minor criticism.
- Ω Personalising making every problem about you. For example, if something goes wrong at work and you immediately assume people will blame you.
- Ω Awfulising and catastrophising. For example, automatically assuming that every small problem will turn into a major disaster.

#### 

Think about other scenarios and write down the automatic negative thoughts, and come up with more positive interpretations.



**`**, '

Realistic optimism means seeing things as they are, accurately, then making the best of them to maintain a positive outlook whilst being aware of the dif culties that exist.

People who are optimistic tend to be happier and more able to cope when times get tough.

However, it's also possible to be unrealistically positive if you pretend things are ne when they aren't.

Consider this idea: The things we can change, we should. The things we can't change, we must accept.

Realistic optimism is not about unrealistic wishful thinking and it's certainly not about ignoring problems.

Realistic optimism is about:

- $\boldsymbol{\Omega}$  engaging with life positively and constructively
- $\Omega$  taking personal responsibility for your choices
- Ω taking a problem solving approach to dif culty
- $\Omega$  looking for solutions.



- A dif cult situation presents you with two basic options and then a choice.
- Ω, , , ,

ΩΕ,

Emotional intelligence and accurate thinking both help to develop realistic optimism.

At its heart, however, optimism comes from a feeling that:

- $\Omega$  what you're doing is worth it
- $\Omega$  you have the skills that you need
- Ω you can deal with the problems and dif culties you're going to encounter.

The best way to develop those feelings is to:

- Ω understand your role and it's value that means talking about what you do with colleagues and clients
- $\Omega$  build networks of mutual support
- $\Omega$  take every opportunity to learn and develop.

#### 

You behave resiliently when you:

- $\boldsymbol{\Omega}$  manage your own thoughts and feelings
- $\Omega$  assess a problem before you try to resolve it
- $\Omega$  are realistically optimistic
- $\Omega$  think accurately about things
- $\Omega$  are sensitive to other people's emotions
- $\Omega$  are condent in your own ability to solve problems
- $\boldsymbol{\Omega}$  are willing to embrace the new in order to grow.

- Ω Key strategies for managing long-term pressure include addressing the sources of pressure, recognising unhelpful thinking, achieving a good work-life balance, respect for personal coping limits, boundary-setting, assertive communication, time-management and building networks of support.
- Ω Focus personal development on emotional intelligence, accurate thinking and realistic optimism to become more resilient.
- Ω Optimism is linked to feeling that what you're doing is worth it, you have the skills you need to do it and are able to deal with dif culty.

#### 



# Greater resilience, better care

This guide is for managers in adult social care services to help them develop the resilience of their staff.

www.skillsforcare.org.uk/resilience



# Learn more about stress at work

This booklet explains what good and bad stress is and how you can use stress to your advantage.

www.skillsforcare.org.uk/resilience



# Core skills

We've developed resources to help you develop your English, number, digital and employability skills, including resilience. www.skillsforcare.org.uk/coreskills



# Common core principles to support mental health This guide provides a basis for a general understanding of promoting good mental health and recognising signs of poor mental health.

www.skillsforcare.org.uk/mentalhealth

# in kedin.com/company/skills-for-care



© Skills for Care 2019